

### KIMMERLE GROUP

Kimmerle Group is a multifaceted firm addressing all aspects of the built environment, from project conception, planning and design, through to furnishings, project completion and closeout. Our organization consists of six affiliated divisions with complementary specialties.

Our footprint is local, but our workload is national – we consistently deliver the same commitment to projects of all scales, and we are experts in managing expectations and at meeting budgets and timelines.

Our headquarters are based in Harding Township, NJ, with offices in New York & Connecticut.

Our component areas of expertise address a broad range of service offerings:

#### KIMMERLE NEWMAN Architects

Thirty-year, award-winning architecture & interior architecture practice

#### KIMMERLE Urban Studio

Research-based real estate, planning & urban design services

### KIMMERLE Workspace

Twenty-seven-year product & equipment purchasing agency

#### **KIMMERLE Project Management**

Full-project oversight from commencement to closeout

#### KIMMERLE Real Estate Services

Real estate development & management services with a specialized focus on the healthcare sector

### KIMMERLE Branding Studio

Branding & image integration to carry an organizations message throughout its physical space

# 30 YEAR PROVEN TRACK RECORD

30 + MEMBER STAFF & SUPPORT TEAM


ONGOING ASSIGNMENTS AZ CA CT GA FL MN NJ NY TX

INTERNATIONAL ASSIGNMENTS Canada India Egypt Dubai Iran Iraq China



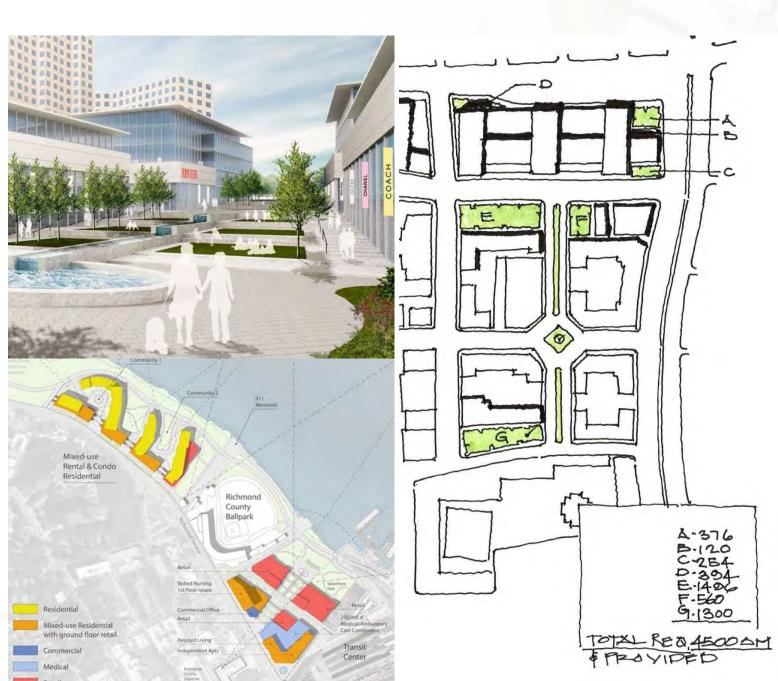
### **KIMMERLE NEWMAN Architects**

For over thirty years, Kimmerle Newman Architects has planned and executed a broad range of private, corporate, medical and institutional facilities. The studio's

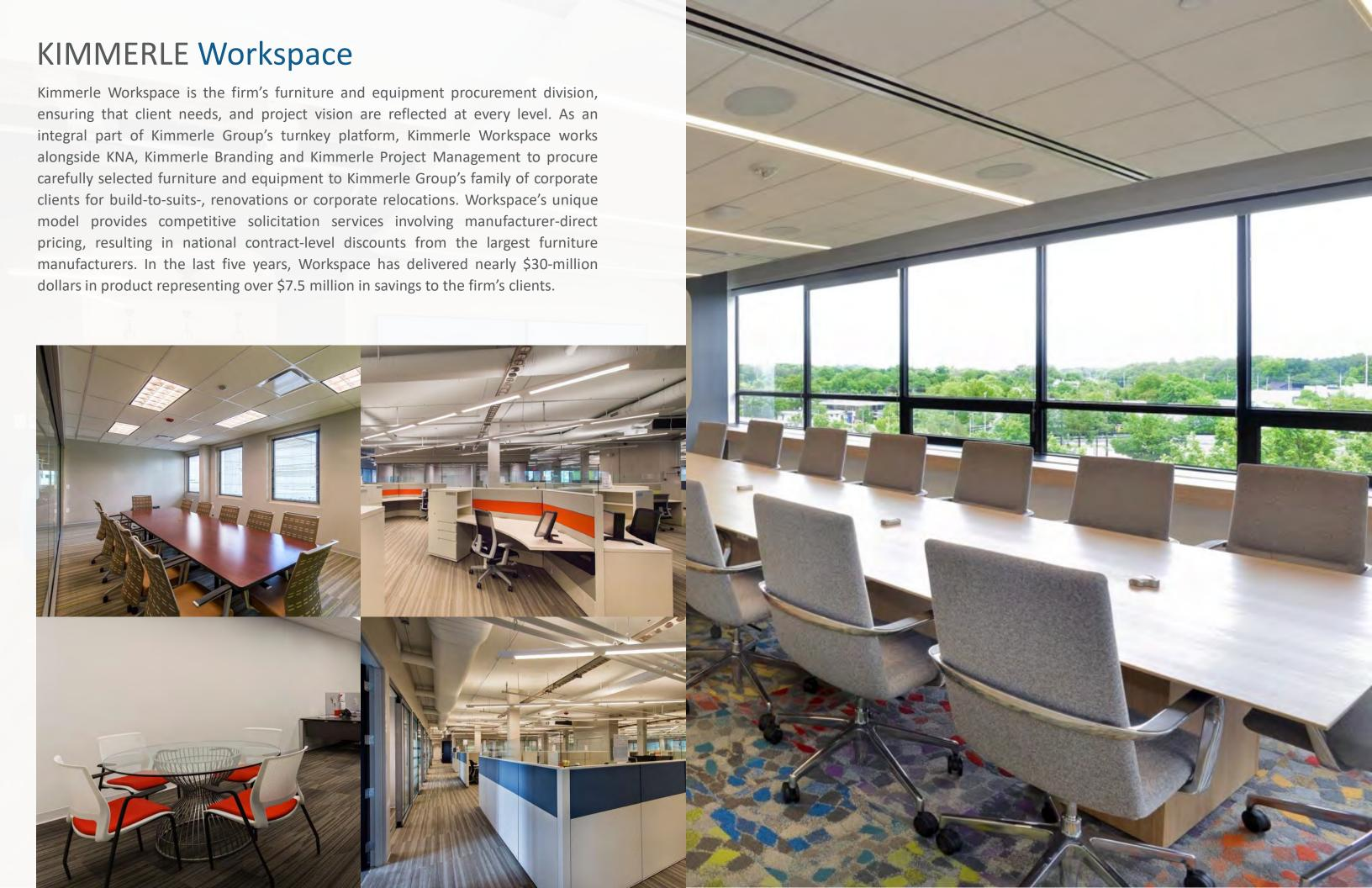


### KIMMERLE Urban Studio

Providing urban design, site planning and architectural services with an urban focus. Kimmerle Urban Studio combines ongoing research, teaching at major universities, and insight drawn from 30 years of practice to inform its work. Our team implements theory through an expanded platform of urban planning and master planning services for universities, private and public institutions, healthcare systems (often working closely with our affiliate, MedDev), non-profit organizations, REITs, community organizations and municipalities. Because of our expertise and insights, Kimmerle Urban Studio provides thoughtful leadership in all engagements related to urban and institutional planning, city design, and public policy.

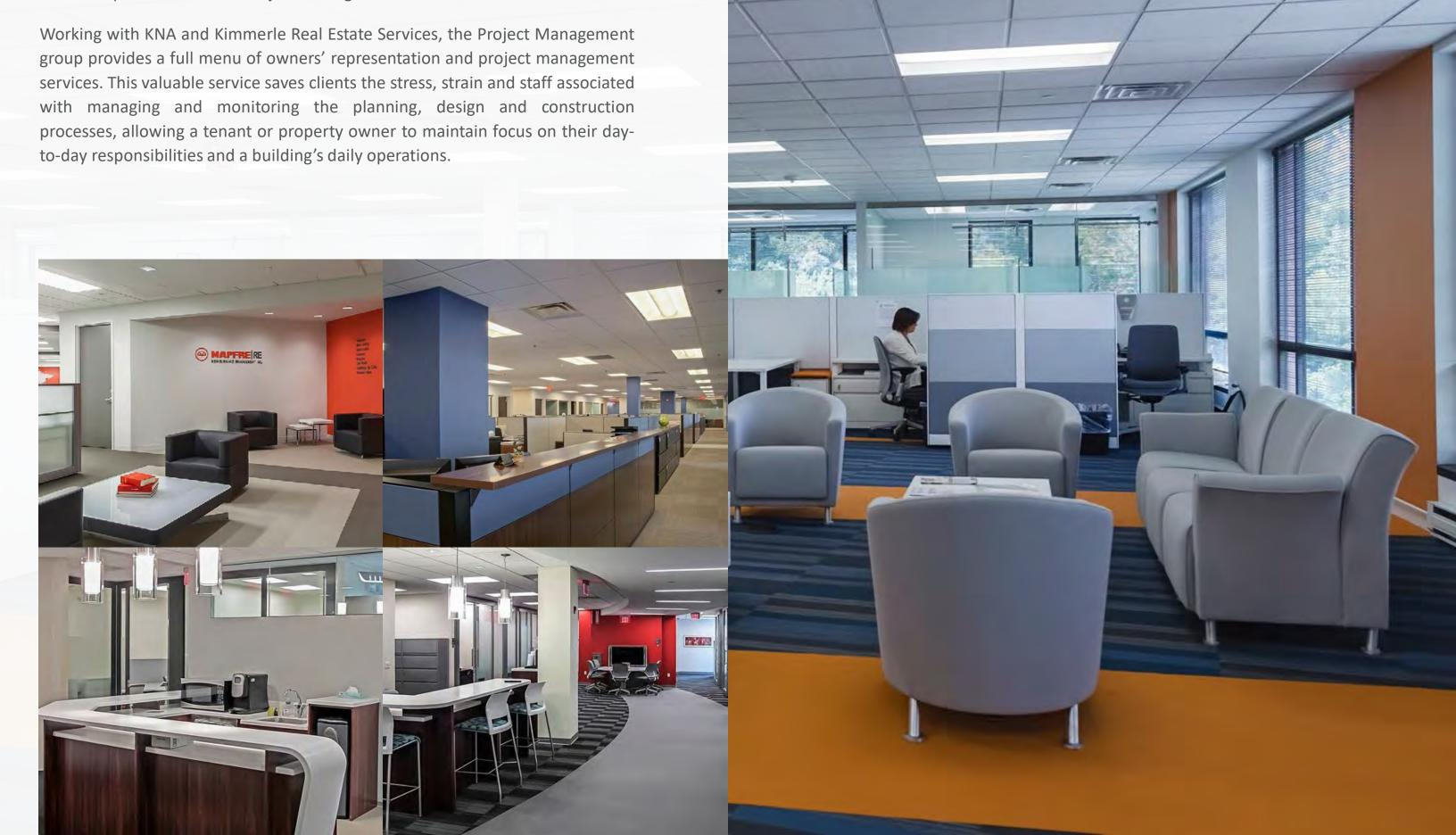






## KIMMERLE Project Management

Owner Representation and Project Management Services



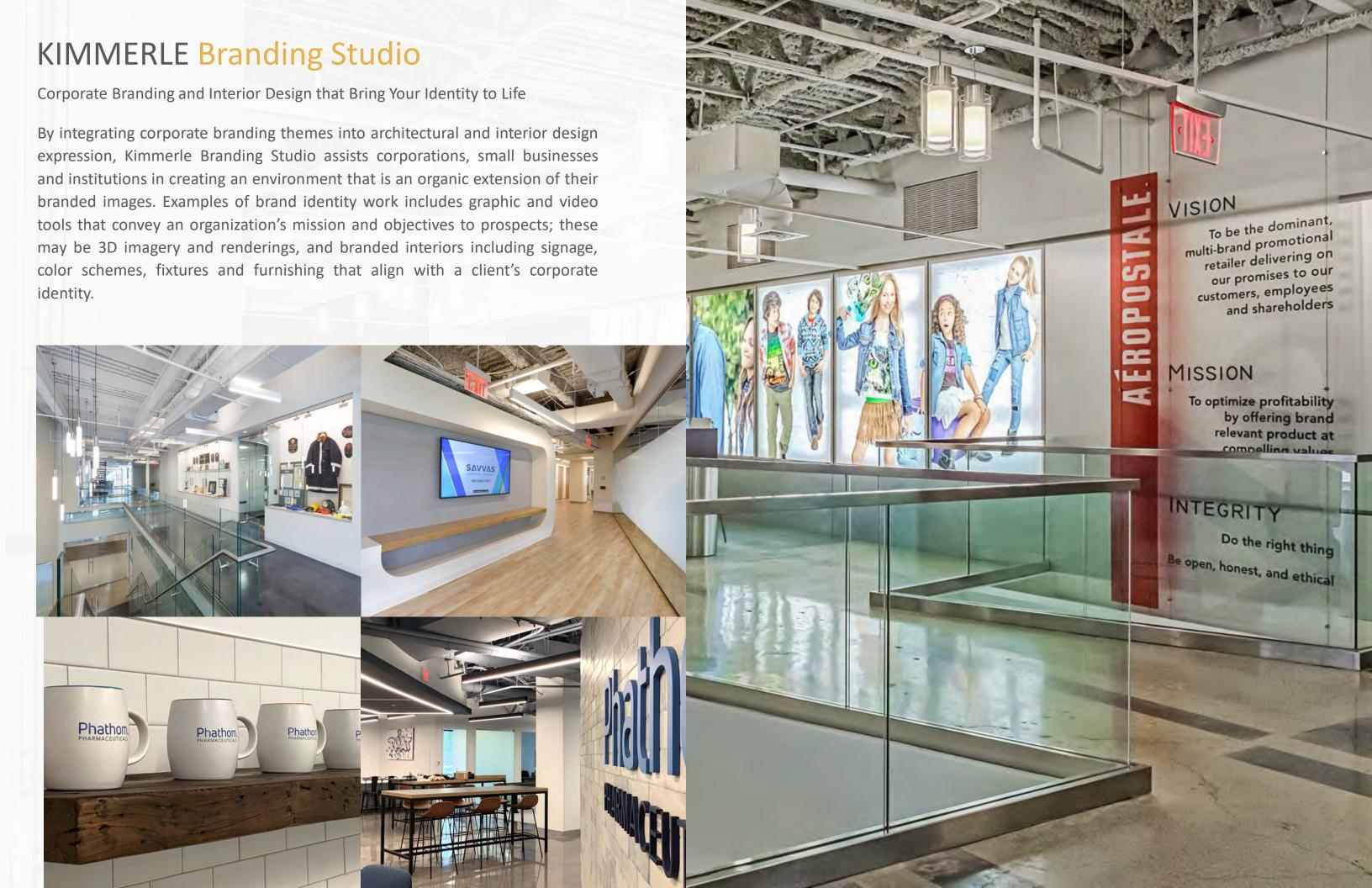
### KIMMERLE Real Estate Services

Active in select sub-markets throughout the tri-state region. The firm provides overall management control and strategic thinking in the recasting of real estate leases and holdings for its investment affiliates and joint venture partners.

With a focus on medical acquisition and development opportunities, Kimmerle Real Estate Services targets quality properties and provides adjunct services, skills and systems needed to maintain each asset to the highest standards of quality, achieve the greatest operating efficiencies and, ultimately, realize the highest profit performance.









## **George J. Kimmerle, AIA, PP, NCARB, PhD**Founding President / Partner

George Kimmerle has more than 40 years of diverse industry experience. A registered architect and professional planner, George is also an adjunct at both NYU's Schack Institute of Real Estate and Rutgers University's Edward J. Bloustein School of Urban Planning and Public Policy. At the latter, he is completing his PhD, focusing his dissertation on urban redevelopment practice and policy, with a special concentration on community building, branding and institutional realignment for economic development. He is a member of the American Institute of Architects, the Urban Land Institute, Morris County Chamber of Commerce, and Society for College and University Planning. George earned his bachelor's degree in architecture from Washington University School of Architecture and his master's degree in architecture from the University of Michigan School of Architecture.

## Paul S. Newman, AIA, CID Vice President / Partner

From the inception of the firm, Newman has led the Kimmerle Newman Architects (KNA) team in all aspects of architectural and interior planning assignments and has been pivotal in establishing the firm's reputation as a full-service source for clients' needs. A registered architect and certified interior designer, Paul has extensive experience in corporate office, interior planning and medical work. He also has implemented countless green and LEED-certified projects. Paul has taught at NYU Schack Real Estate Institute and at the BOMA/BOMI Institute. He is a member of the AIA, the National Trust for Historic Preservation, New Jersey Superior Officers Association and the Morris County Chamber of Commerce. Paul is a graduate of NJIT with a bachelor's degree in architecture and has pursued continuing education courses at Harvard University.



## William J. Kimmerle, AIA, NCARB Partner

William has been with Kimmerle Group for more than a decade in varying capacities ranging from senior designer to senior project manager, and most recently Partner. Within Kimmerle Group, he contributes a leading voice to the firm's development, and corporate and institutional practices; leads the firm's New York City Urban Studio offering; and has led the expansion of the firm's procurement practice, Workspace, since 2011. He earned a bachelor's degree in international studies with a minor in architecture from Washington University in St. Louis and a master's degree in architecture as a graduate fellow at the Rhode Island School of Design. He has experience with traveling studios in India and Turkey, and assistantships in historic property analysis and non-profit organization operations.

## X. "Cindy" Cui, AIA, LEED AP BD+C Partner

Cindy is a LEED-accredited professional who specializes in new construction, major renovations and has led the firm in finishing several LEED buildings.

Her work experience spans planning, architectural, urban design and interior design. She has worked in Europe, Asia and the United States on diverse projects ranging from hospital campus planning to small town redevelopment planning, office building design and construction management to high rise, mixed-use office towers. Cindy is a graduate of the HeBei Institute of Technology in mainland China with a bachelor's degree in architecture, and Kent State University with both bachelor's and master's degrees in architecture.



## Patrick Luzzi

### Managing Director of KG Real Estate

Patrick is a practiced real estate professional who serves as the leader of strategic real estate assignments for the firm's corporate and health clients. He applies his than 20+ years of diverse expertise in overseeing Kimmerle Group's daily business operations, by driving business development and strategic growth efforts for the firm's healthcare clients. Prior to joining KG, he was broker of record and director of operations for CBRE's Northern New Jersey office, with previous experience in leasing and property management in office, industrial and commercial real estate areas. He is a graduate of Montclair State University with a bachelor's degree in political science.

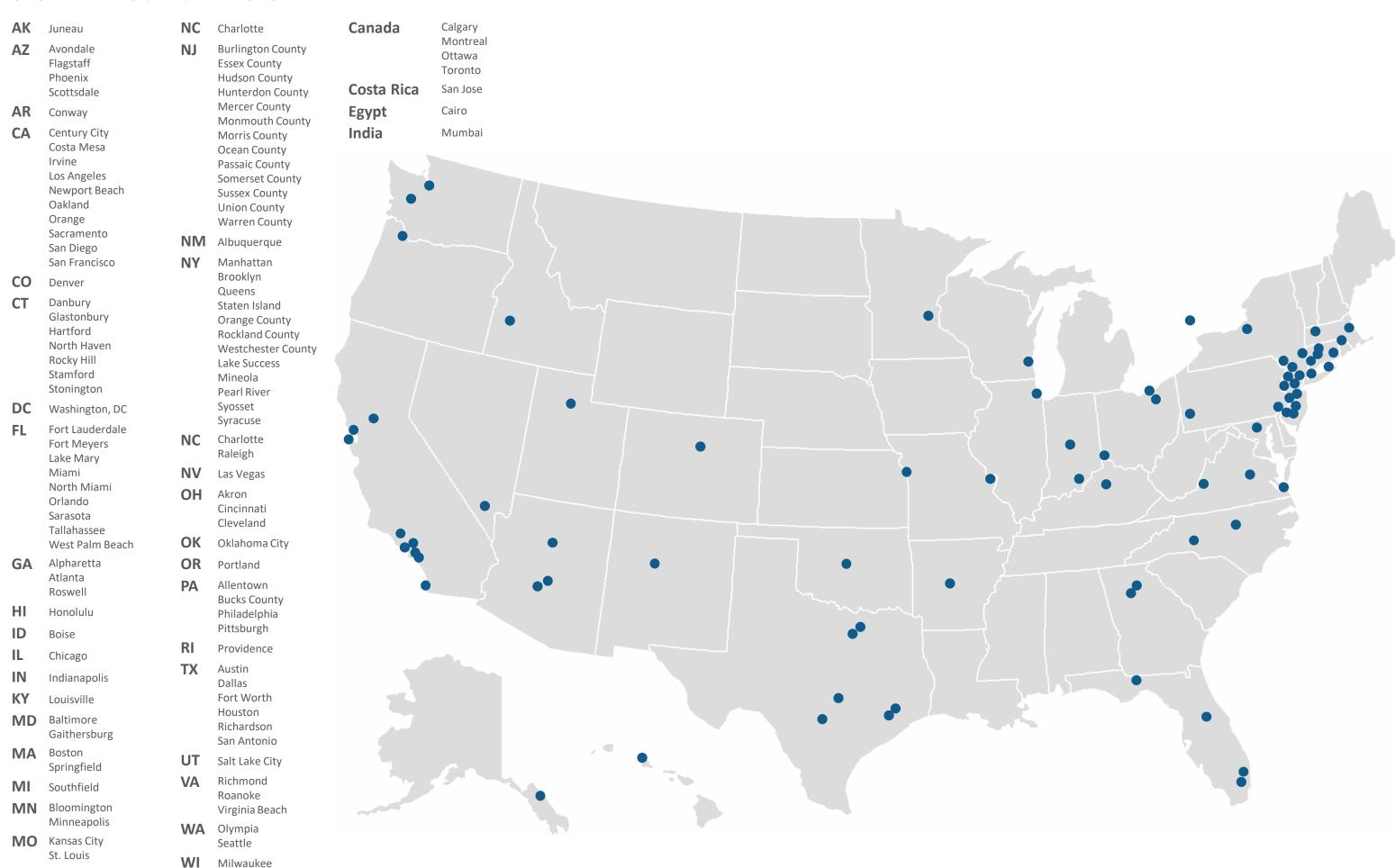
### **Meghan Richard**

### Managing Director of KG Workspace

With more than 15 years of project management experience, Meghan plays a lead role in Workspace's solicitation, purchasing and project management services.

She oversees all aspects required to deliver outstanding outcomes for clients in complex projects from inception through final close out. Meghan has delivered success in projects ranging from national corporate furniture and fixtures implementations to single-location refits. Meghan brings the same commitment to client needs to undertakings of all scales, and always delivers. Meghan earned a bachelor's degree in philosophy from the University of Scranton.

### **OUR PROJECT FOOTPRINT**




## WAREHOUSING/INDUSTRIAL PROJECT EXPERIENCE

The Real Real	490,000 SF
Offices and Warehouse Perth Amboy, NJ	·
The Real Real Offices and Warehouse Phoenix, AZ	650,000 SF
Panalpina Logistics-Production Areas and Offices Secaucus, NJ	210,000 SF
Toshiba Office & Warehouse Wayne, NJ	1 <i>5</i> 0,000 SF
Fairington Logisitics Office and Warehouse Core Cranbury, NJ	45,000 SF
Vitakraft PetFood Boundbrook, NJ	28,000 SF
Bridgewater Acura Boundbrook, NJ Garage Facility	16,000 SF
South Jersey Central Pool Supply Boundbrook, NJ Exterior storage, dock reconfiguration & exterior renovations.	
Prologis Cranbury, NJ Miscellaneous interior fit-outs.	4,000SF
Prologis 10 Kilmer Road, Edison, NJ Interior reconfigurations.	91,200 SF
Summit Associates 117 Sunfield Road, Edison, NJ Warehouse Center	97,000 SF
Troy Hills Manufacturing Totowa, NJ	
Lake Hopatcong Commission Weed Harvesting Equipment Storage Pre-fabricated building in state park.	12,000 SF
Clover Enterprises Warehouse Pinebrook, NJ Miscellaneous modifications for multi-tenancy and loading dock	60,000SF
,	

NJ Landscape Supply	7,000,05
Flanders, NJ	7,000 SF
Warehouse supply, retail and office.	
Printing and Publishing Plant	12,000 SF
Pinebrook, NJ	
Electrical and vibration equipment requirements.	
Maersk Container Yard	15 Acres
loliet, IL	
ruck distributioncenter.	
mplex Manufacturing	23,000 SF
Cedar Knolls, NJ	
Building upgrade and exterior.	
Refinish highly complex fabrication lab for bone replace	ement facility.
Real-In Trucking	\$.5 million
Whippany, NJ	12,000 SF
Postal Service Trucking Company	
New Construction	
BEM Engineering Services	\$.5 million
Div. of Lewis Berger Assoc.	20,000 SF
lorham Park, NJ	
Conversion of industrial warehouse to office building.	
William Grant & Sons	\$.75 million
Edison, NJ	18,000 SF
Bottling and distribution warehouse.	
&R Tobacco	\$1.5million
Hanover, NJ	32,000 SF
National order center, shop and warehouse facility.	
Exterior building alteration/interior fit-out.	
JRS	\$.25 million
Geotech/Wastewater Analysis Laboratory	5,000 SF
Bluebell, PA	
ackson Warehouse	\$3.5 million
Hi-tech warehouse, office and distribution.	50,000 SF
	30,000 31
7 Eastman Road, NJ	
Electrical Manufacturing/Warehouse	

Due diligence review.

Granite Management Industrial/Modular Warehouse Belleville, NJ	\$1.0 million 30,000 SF
URS Totowa, NJ Geotech/Waste Water Analysis/Laboratory	\$1.25 million 15,000 SF
Peerless Beverage Distribution Union, NJ Reconfiguration/Alteration	1 <i>5</i> ,000 SF
Johnson Controls Edison, NJ Automotive Division	\$3.6 million 100,000 SF
Roseangela Development Corp Cliffwood Beach, NJ Industrial development.	\$2.2 million 55,000 SF
Patwin Plastics Linden, NJ Manufacturing/office building renovation and addition.	\$1.2 million 18,000 SF
Raritan Exhibition Center Edison, NJ	\$1 <i>5</i> Million 500,000 SF
Summit Associates, Inc. Edison, NJ Office Warehouse, Development Phases 1-3	\$16.5 million 350,000 SF
Spectra Gases, Inc. Alpha, NJ Gas bottling, distribution and research facility. Conversion of existing industrial facility to corporate headquart	\$2.0 million 30,000 SF ers.
Hellman Worldwide Logistics Offices and Warehouse Edison, NJ	90,000 SF



PROJECT EXAMPLES



